

foodproof® SL

Goat Species Detection Kit Ready Reference Guide

Revision A, December 2023

Product No. KIT230227

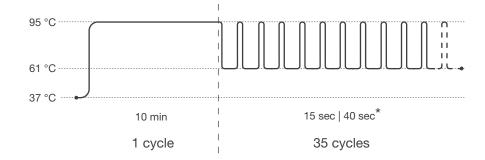
PCR kit for the qualitative detection of Goat DNA using real-time PCR instruments.

Before starting, it is strongly recommended to read the entire product manual available on our website.

PROGRAM SETUP

Program your real-time PCR instrument before setting up the PCR reactions. Select the following channels:

► FAM (Goat) and VIC/HEX (Internal Control).



Pre-incubation: 1 cycle Step 1: 95 °C for 10 min Amplification: 35 cycles Step 1: 95 °C for 15 sec Step 2*: 61 °C for 40 sec

DATA INTERPRETATION

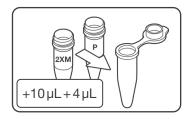
Verify results of positive (Control Template) and negative (H₂O) controls, before interpreting the sample results. Always compare samples to positive and negative controls. Review data from each channel and interpret results as described in the table.

FAM	VIC/HEX	Result Interpretation
+	+ or -	Positive for Goat
-	+	Negative for Goat
-	-	Invalid

^{*} Fluorescence detection

PREPARATION OF THE RT-PCR MIX

Take appropriate precautions to prevent contamination, e.g., by using filter tips and wearing gloves. Thaw reagents, mix (do not vortex!) and briefly spin vials before opening.

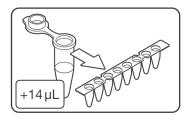


1. PREPARE PCR MIX

Add 10 µL Master Mix (2XM) and 4 µL Primer/Probe Mix (P)

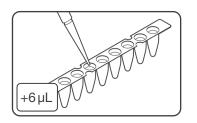
for each reaction to a suitable tube.

(n samples + 2 controls + at least one additional reaction to cover pipetting loss). Mix carefully but thoroughly by pipetting up and down.



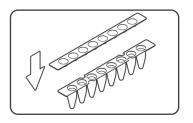
2. ADD PCR MIX

Pipet 14 µL of prepared PCR mix into each strip or plate well.



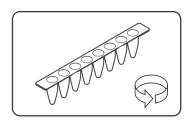
3. ADD SAMPLES AND CONTROLS

Pipet 6 μ L of samples, negative control (PCR-grade H_2O , not included) or Control Template (C) into respective wells.



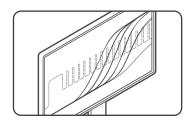
4. SEAL

Seal strips/plate accurately.



5. CENTRIFUGE

Briefly spin strips/plate in a suitable centrifuge.



6. START REAL-TIME PCR RUN

Cycle samples as described above.

foodproof® SL Goat Species Detection Kit KIT230227 Kit for 50 reactions Store kit at -15 to -25 °C For food testing purposes FOR IN VITRO USE ONLY

