

# foodproof® SL Bovine Species Detection Kit Ready Reference Guide

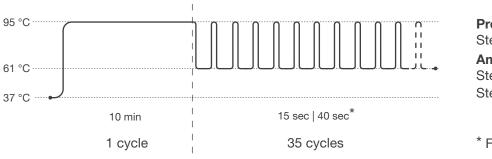
Revision A, December 2023

Product No. KIT230223

PCR kit for the qualitative detection of Bovine DNA using real-time PCR instruments. Before starting, it is strongly recommended to read the entire product manual available on our website.

#### **PROGRAM SETUP**

Program your real-time PCR instrument before setting up the PCR reactions. Select the following channels:FAM (Bovine) and VIC/HEX (Internal Control).



**Pre-incubation: 1 cycle** Step 1: 95 °C for 10 min **Amplification: 35 cycles** Step 1 : 95 °C for 15 sec Step 2\*: 61 °C for 40 sec

\* Fluorescence detection

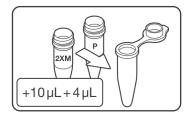
#### DATA INTERPRETATION

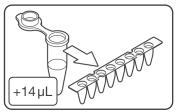
Verify results of positive (Control Template) and negative ( $H_2O$ ) controls, before interpreting the sample results. Always compare samples to positive and negative controls. Review data from each channel and interpret results as described in the table.

FAM	VIC/HEX	Result Interpretation
+	+ or -	Positive for Bovine
-	+	Negative for Bovine
-	-	Invalid

# PREPARATION OF THE RT-PCR MIX

Take appropriate precautions to prevent contamination, e.g., by using filter tips and wearing gloves. Thaw reagents, mix (do not vortex!) and briefly spin vials before opening.

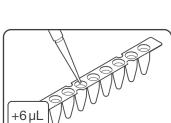




### 1. PREPARE PCR MIX

Add 10 µL Master Mix (2XM) and 4 µL Primer/Probe Mix (P) for each reaction to a suitable tube.

(n samples + 2 controls + at least one additional reaction to cover pipetting loss). Mix carefully but thoroughly by pipetting up and down.

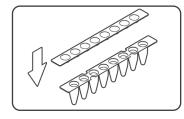


## 2. ADD PCR MIX

Pipet 14  $\mu$ L of prepared PCR mix into each strip or plate well.

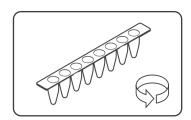
# 3. ADD SAMPLES AND CONTROLS

Pipet 6  $\mu$ L of samples, negative control (PCR-grade H<sub>2</sub>O, not included) or Control Template (C) into respective wells.



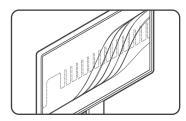
#### 4. SEAL

Seal strips/plate accurately.



### 5. CENTRIFUGE

Briefly spin strips/plate in a suitable centrifuge.



### 6. START REAL-TIME PCR RUN

Cycle samples as described above.

foodproof<sup>®</sup> SL Bovine Species Detection Kit KIT230223 Kit for 50 reactions Store kit at -15 to -25 °C For food testing purposes FOR IN VITRO USE ONLY

